



# **COVID-19 EMERGENCY RESPONSE**

BI-MONTHLY REPORT (MAY 16-31, 2020)



Monitoring, Evaluation & Research Unit (MER-U)

SRSO-Complex, Shikarpur Road, Sukkur (Sindh), Pakistan. Ph.#: 071-56271820 Website: www.srso.org.pk

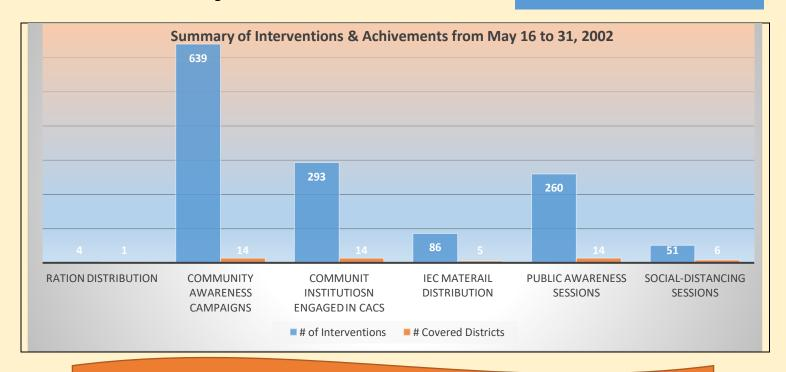


#### INTERVENTIONS & ACHIEVEMENTS OF THE REPORTING PERIOD-MAY-16 to 31, 2020.

- 04, Poor households (HHs) were provided Ration Bags by utilizing community savings.
- **629, Community Awareness Campaigns** on COVID -19 were conducted in the SRSO outreach districts.
- 293, Community Institutions (LSOs, VOs, COs) were engaged to undertake COVID-19 awareness campaigns in all 14 districts.
- **86, posters, pamphlets** were distributed/displayed at prominent places at the community level in 5 districts.
- **260, Public Awareness Sessions** on COVID-19 were undertaken with communities in all 14 districts.
- **51, Sessions on Social Distancing** aiming at behavioral changes were conducted in 8 districts.
- 06, MoUs were signed with District Administrations under NCOC agreement regarding community mobilization and awareness-raising on COVID-19.

#### This Report Includes:

- 1. Overall Interventions & Achievements from May 16 to 31, 2020.
- 2. Overall Interventions & Achievements to May 31, 2020.
- 3. Details of SRSO-Emergency Response May 16 to 31, 2020.
- 3.1 Ration Distribution
- 3.2 Community Awareness
  Campaigns
- 3.3 Social-Distancing
- 3.4 Engagement with District Administration.
- 4. Cumulative Data Base
- 5. Date-wise Summary of Interventions May16-31.
- 6. Pictorial Cover Stories.



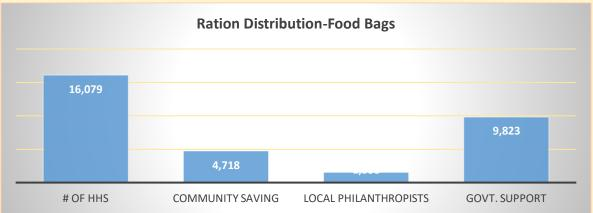


2. OVERALL INTERVENTIONS & ACHIEVEMENTS IN COVID-19 EMERGENCY RESPONSE TILL MAY 31, 2020



#### A. RATION/FOOD DISTRIBUTION

- 1,072, poor households were provided Cash
   Grant. 995 households were facilitated from community saving while 77, through
   Government support.
- 16,079, poor households were provided Ration
   Bags in which 4,718 through community saving,
   1,538 through Local philanthropists and 9,823
   through Government.

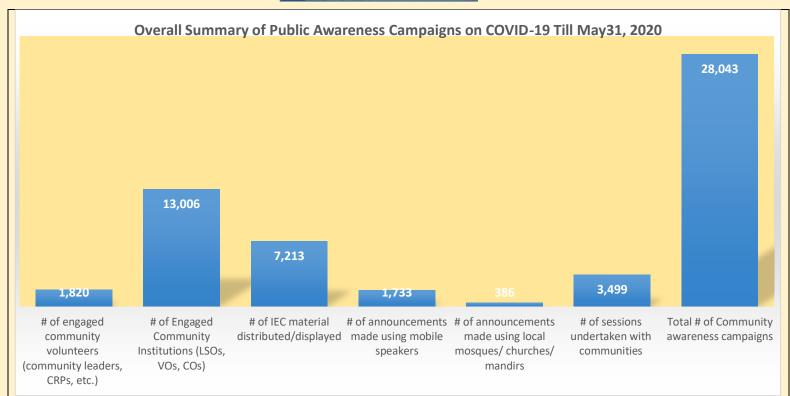


#### **B. COMMUNITY AWARENESS CAMPAIGNS**

- 28,043, Community awareness campaigns were carried out where 1,820 community volunteers (community leaders, CRPs, etc.) were participated.
- 13, 006, Community Institutions (LSOs, VOs, COs) engaged to undertake COVID-19 awareness campaigns.
- 7, 213, IEC material were distributed/displayed among the targeted communities.
- 1,733 announcements were made using mobile speakers & 386 Number of announcements made using local mosques/ churches/ mandirs for community awareness raising on COVID-19.
- 3,499, sessions were undertaken with communities regarding to COVID-19 awareness raising.







 660, sessions were conducted on Social- Distancing aiming at behavioral changes in which 8,030 community members have participated.





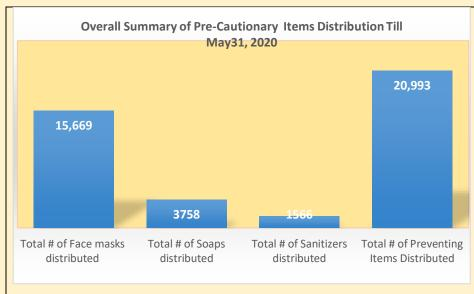
#### D.PRE-CAUTIONARY ITEMS DISTRIBUTION

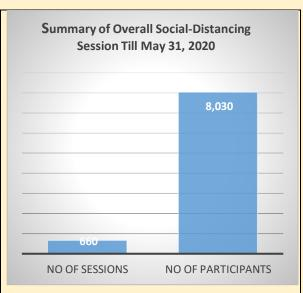
- 15,669, face Masks were distributed among the communities in operational areas of SRSO by BDGs and VOs members.
- 3, 758, soaps were distributed by community members from saving and support of Local philanthropists.
- 1566, sanitizers were distributed in the communities by utilizing community saving and support received through local philanthropists and government.















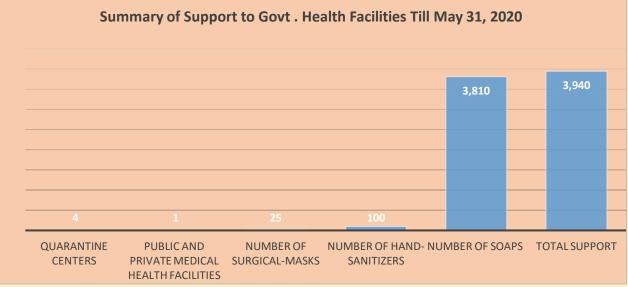
E.REGISTRATION UNDER EHSAAS CASH PROGRAME

 194,824, beneficiaries were registered under EHSAAS emergency Cash Programme in SRSO operational areas.



#### F. Support to Government Health Facilities

- 4, quarantine centers set-up by local authorities and private entities supported by provision of cooked food, surgicalmasks, sanitizers and soap.
- 01, public and private medical health facilities supported by provision of medicines, surgical-masks, sanitizers and soap;
- **25, surgical-masks** provided to these public and private centers.
- 100, hand-sanitizers provided\_to these public and private centers.
- 3,810, soaps provided to these public and private centers.







# 3. DETAILS OF EMERGENCY RESPONSE



**Key Interventions & Achievements:** 

The Local Support Organization (LSO) Joat, UC Jumo Agham, District Larkana, has taken another initiative to provide basic households facilities to poor of the Through with community. contact representatives of local Government, LSO has received ration for 200 households and distributed among the most poor families of the area on May 18, 2020.

Friends from Mithi (without showing their names) distributed ration among 160 poor daily wage earners at Hindu families of village Narain Water, jam colony, Porho Bheel, Ragho Bheel, Banhoon Bheel, Mahadev Solanki, Bhawlo Kolhi, Kirshan Thakur, Ahmed Abad and Qaim Khan Laghari in Union Councils Malkani Sharif and Khairpur Ghamboh of Taluka Tando Bago District Badin on May 18, 2020. The total amount PKR 200,000 and each ration bag is amount PKR 1,250 were distributed in these vulnerable families of 2 UCs











LSO Roshan Deeo, Union council Abri, Taluka Kamber, district Kamber Shahdadkot, contacted with different philanthropists for Ration distribution in their VOs, after these efforts LSO received ration for 200 households. LSO also facilitated their community for registration in Ehsas programme, they prepared a list of 180 poor households Submitted and assistant commissioner office Kamber, from which 95 nominated households received cash.







Sindh Rural Support Organization team Ghotki organized distribution ceremony on May 31, 2020, for the Donor Mr. Usman Abdullah (ADC-Ghotki) and his mother and they distributed Goats amongst CO members/needy beneficiaries and among 41 lists 17 beneficiaries have provided goats in 1st phase. Distribution location was kept according to the nearest point for all four taluka beneficiaries and they gathered at Public Park Mirpur Mathelo district Ghotki and received 1 Goat each beneficiary and PKR-1000/= transport cost.





The Local Support Organisation (LSO) Chand Union Council Kaak, Taluka Shujaabad, District Mirpurkhas distributed ration with the support of Kadela group limited among 700 poor daily wage earners families on May 18, 2020, whose have suffered a lot due to COVID 19 emergency. SRSO Team ensured all SoPs were followed properly during distribution.





#### Key Interventions & Achievements:

629, Community Awareness Campaigns
 on COVID -19 were conducted in the
 SRSO outreach area of all 14 districts.





SRSO-COVID-19 Emergency Response Report-(May 16 -31, 2020)



 293, Community Institutions (LSOs, VOs, COs) were engaged to undertake COVID-19 awareness campaigns in all 14 districts.



 86, IEC material /items were distributed/displayed in communities for community awareness-raising in 5 districts.

The hand-washing activity is the part and partial of community based awareness sessions and it has been conducted on regular basis during each activity by SRSO Team and community institutions. There is selected pictorial highlights of the conducted hand washing activity during this reporting period



 260, Public Awareness Sessions on COVID-19 were undertaken with communities in all 14 districts





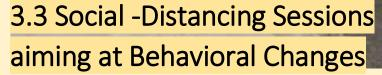












#### **Key Interventions & Achievements:**

 51, Sessions on Social Distancing aiming at behavioral changes were conducted in 8 districts.

















# Administration to Combat with COVID-19 Emergency

#### **Key Interventions & Achievements:**



- **6, MoUs** were signed with District administration of Thatta, Badin, Sanghar, Larkana, Kashmore @ Kandhkot, and Jacobabad under NCOC agreement regarding community mobilization and awareness-raising on COVID-19.
- **180, face masks** were distributed/handed over district administration of District Shikarpur by SRSO District Manager Shikarpur.
- 4, district administrations of Kshmore@ Kandhkot, Umerkort, Larkana, and Shikarpur have issued appreciation letters to Sindh Rural Support Organization (SRSO) and District Teams on continuously supporting to the district administration and as well as community institutions to combating with COVDI-19 Emergency in the districts.

Information Department Shikarpur

 Regional Manager-SRSO along with DM –District Mirpurkhas conducted a meeting on May 29, 2020, with Mr. Zahid Memon DC MPK for MoU under NCOC agreement and Mr.Jhaman Heerani AC-General Administration for sharing PPRP-Community Institutions (CIs) working in COVID-19 Emergency as well in future for utilizing the CIs network.



Signed MoUs with District Administrations under NCOC agreement regarding Community **Mobilization and Awareness Raising on COVID-19** 









Signed MoU with District Administration Kashmore @ Kandhkot under NCOC agreement regarding COVID-19 in district



The Property of the Control of the C




MoU signed between District Administration Thatta and DO SRSO Thatta under NCOC agreement regarding COVID-19 in the district.



Signed MoU with District Administration Jacobabd under NCOC agreement regarding COVID-19 in the district.

Appreciation letter from District Administration Kashmore @ Kandhkot or SRSO in COVID-19 in the district.



District Administration -District Umerkot appreciated the efforts of the SRSO in the COVID-emergency Response.



Appreciation letter from District Administration Shikarpur for SRSO in COVID-19 in the district.



Appreciation letter from District Administration Larkana for SRSO in COVID-19 in the district.



SRSO outreach and scale of response to COVID-19  1 Number of special-committees with an active membership of SRSO district & tehsil staff 3 Number of special-committees with an active membership of ISO activists, CRPs district & Tehsil level 3 Alexandro File State	Sr.#	4. Cumulative Achievements	As of 31 <sup>st</sup> May 2020
1 Number of special-committees with an active membership of SRSO district & Tehsil staff 2 Number of special-committees with an active membership of LSO activists, CRPs district & Tehsil level 3 Number of Septial Staff 4 Number of Tehsils 5 Number of Tehsils 6 Number of Tehsils 6 Number of UCS 8 Ration Distribution 6 # of Poor Households provided Cash Grant 6.1 through community saving 995 6.2 through Local philanthropist 7 # of Poor Households provided Ration Bags 1 through Government 7 # of Poor Households provided Ration Bags 1 through Local philanthropist 1 through Government 7 # of Poor Households provided Ration Bags 1 through Local philanthropist 1 through Government 7 # of Poor Households provided Ration Bags 1 through Local philanthropist 1 through Government 9 # of Poor Households provided Ration Bags 1 through Local philanthropist 1 through Government 9 # of Poor Households provided Ration Bags 1 through Local philanthropist 1 through Government 9 # of Poor Households provided Ration Bags 1 through Government 9 # of Community woultness (Sommunity) Leaders, CRPs, etc.) engaged on public awareness campaigns 1 through Government 9 # of Community woultness (Community) Leaders, CRPs, etc.) engaged on public awareness campaigns 1 1,300 8 * Number of IEC material distributed/displayed in communities for community awareness raising 1		SRSO outreach and scale of response to COVID-19	1VIdy 2020
2 Number of special-committees with an active membership of LSO activists, CRPs district & Tehsil level 3 Number of Districts 4 Number of Tehsils 64 5 Number of UCS 459 Ration Distribution 6 # of Poor Households provided Cash Grant 6.1 through community saving 6.2 through Local philanthropist 7 # of Poor Households provided Ration Bags 7 # of Poor Households provided Ration Bags 8 Total # of Community saving 7.1 through community saving 8 Total # of Community avareness campaigns on COVID-19 8 Total # of Community volunteers (community leaders, CRPs, etc.) engaged on public awareness campaigns 8 Total # of Community Institutions (LSOs, VOS, COS) engaged to undertake COVID-19 awareness campaigns 8.3 Number of Community Institutions (LSOs, VOS, COS) engaged to undertake COVID-19 awareness campaigns 8.4 Number of announcements made using mobile speakers 8.5 Number of Elemancements made using local mosques/churches/ mandirs/ others 8.6 Number of announcements made using local mosques/churches/ mandirs/ others 8.7 Social Distancing 9 Total # of Social Distancing sessions aiming at behavioral changes conducted No of Sessions 9 Total # of Social Distancing sessions aiming at behavioral changes conducted No of Sessions 9.0 Total # of Face masks distributed 10 Total # of Face masks distributed 11 Total # of Face masks distributed 12 Total # of Social Distancing sessions aiming at behavioral changes conducted 12 through Local philanthropist 15 Social Distancing 15 Social Distancing sessions aiming at behavioral changes conducted 16 Total # of Face masks distributed 17 Total # of Face masks distributed 18 Total # of Soaps Distribution 19 Total # of Soaps Distribution 10 Total # of Face masks distributed 11 Total # of Soaps Distribution 11 Total # of Soaps Distribution 12 Total # of Soaps Distribution 13 Total # of Sanitizers distributed 14 Total # of Sanitizers distributed 15 Total # of Sanitizers distributed 16 Sanitizers Distribution 17 Total # of Sanitizers distributed 18 Total # of Sanitizers distributed 19 Sanitizers	1		89
Ration Distribution  6 # of Poor Households provided Cash Grant  6.1 through community saving 995 6.2 through Cocal philanthropist - through Government 77 7 # of Poor Households provided Ration Bags 7 # of Poor Households provided Ration Bags 16,079 7.1 # of Poor Households provided Ration Bags 7 # of Poor Households provided Ration Bags 16,079 7.1 through Community saving 4,718 7.2 through Local philanthropist 1,538 7.3 through Community saving 4,718 8 Total # of Community waveness campaigns on COVID -19 8.1 Number of Community volunteers (community leaders, CRPs, etc.) engaged on public awareness campaigns 1,820 8.2 Number of Community volunteers (community leaders, CRPs, etc.) engaged on public awareness campaigns 1,820 8.3 Number of EC material distributed/displayed in communities for community awareness raising 7,213 8.4 Number of announcements made using mobile speakers 1,733 8.5 Number of announcements made using mobile speakers 3,567 8.6 Number of announcements made using mobile speakers 3,567 8.6 Number of announcements made using tocal mosques/ churches/ mandirs/ others 386 8.6 Number of Social Distancing sessions alming at behavioral changes conducted 8,690 9.1 Total # of Social Distancing sessions alming at behavioral changes conducted 8,690 9.2 Number of second provided by SRSO to communities 9,668  7 Total # of Social Distancing sessions alming at behavioral changes conducted 15,669 10.1 Number of sea masks distributed 15,669 10.1 Number of face masks provided by SRSO to communities 9,668  8 Soaps Distribution 15,669 10.1 Total # of Soaps distributed 15,669 11.1 Total # of Soaps distributed 15,669 12.1 through Local philanthropist 150 13.3 Sanitizers Distribution 1566 12.1 through Local philanthropist 150 14 Total # of Soaps distributed 15,669 15 Total # of Soaps distributed 15,669 16 Total # of Soaps distributed 15,669 17 Total # of Soaps distributed 15,669 18 Total # of Soaps distributed 15,669 19 Total # of Soaps distributed 15,669 19 Total # of Soaps distributed 15,669 19 Total # of Soaps dist	2		348
8 Total # of Community awareness campaigns on COVID-19 8.1 Number of IEC material distributeds (JCS)s, VOS, COS) engaged to undertake COVID-19 awareness campaigns 1,209 8.2 Number of IEC material distributed distributed suing mobile peakers 1,733 8.5 Number of announcements made using mobile peakers 3,667 Social Distancing 9 10.1 Number of sessions undertaken with communities 7 10.1 In 16 Social Distancing sessions aiming at behavioral changes conducted 10.1 Number of face masks distributed 11.3 Number of face masks distributed 11.3 Total # of Soaps distributed 11.3 Number of face masks distributed 11.3 Sanitizers Distribution 11.3 Number of face masks distributed 11.3 Sanitizers Distribution 11.3 Sanit	3	Number of Districts	14
Ration Distribution 6  # of Poor Households provided Cash Grant 6.1			64
6.1 # of Poor Households provided Cash Grant through community saving 995 6.2 through Local philanthropist through Government 77 7 # of Poor Households provided Ration Bags through Corn Munity saving 4,718 7.1 through Government 77 7.1 # of Poor Households provided Ration Bags through Community saving 4,718 7.2 through Local philanthropist 1,538 7.3 Public Awareness 8 Total # of Community awareness campaigns on COVID-19 8.1 Number of Community waveness campaigns on COVID-19 8.2 Number of Community waveness campaigns on COVID-19 8.3 Number of Community waveness campaigns 13,009 8.3 Number of Ele material distributed/displayed in communities for community awareness campaigns 13,009 8.4 Number of announcements made using local mosques/ churches/ mandirs/ others 386 8.6 Number of assions undertaken with communities 33,567 8.6 Number of assions undertaken with communities 33,567 8.6 Number of essions undertaken with communities 33,567 8.7 Number of assions undertaken with communities 33,567 8.8 Number of assions undertaken with communities 33,567 8.9 Total # of Social Distancing sessions aiming at behavioral changes conducted No of Sessions 660 9.1 No of Participants 8,690 9.1 No of Participants 9,668 8.6 Number of face masks distributed through under BDGs the VOs 10,2 Number of face masks provided by SRSO to communities 9,668 9.0 Number of face masks distributed through under BDGs the VOs 11,2 through Coal philanthropist 15,669 9.1 Total # of Soaps Distribution 1 Number of face masked distributed through under BDGs the VOs 11,2 through Coal philanthropist 15,669 9.1 Total # of Soaps distributed 15,669 11,2 through Local philanthropist 15,669 11,2 throug	5		459
6.1 through community saving 6.2 through Local philanthropist - 6.3 through Local philanthropist - 6.3 through Local philanthropist - 77  7 # of Poor Households provided Ration Bags 16,079  7.1 through Local philanthropist 1,538 through Government Public Awareness  8 Total # of Community wavareness campaigns on COVID -19  8.1 Number of community valunteers (community leaders, CRPs, etc.) engaged on public awareness campaigns 1,820  8.2 Number of Footominity Institutions (LSOs, VOS, COs) engaged to undertake COVID-19 awareness campaigns 1,820  8.3 Number of Elic material distributed/displayed in communities for community awareness raising 7,213  8.4 Number of announcements made using mobile speakers  8.5 Number of announcements made using mobile speakers  8.6 Number of sessions undertaken with communities 3,567  8.6 Number of sessions undertaken with communities 3,567  8.6 Social Distancing  9 Total # of Social Distancing sessions aiming at behavioral changes conducted 8,690  9.1 No of Participants 8,090  9.1 No of Participants 8,090  9.1 No of Participants 8,090  9.1 Number of face masks distributed through under BDGs the VOS 6,001  10 Total # of Social Distancing sessions aiming at behavioral changes conducted 9,660  10.1 Number of face masks provided by SRSO to communities 9,668  8.5 Soaps Distribution 10 Number of face masks provided by SRSO to communities 9,668  11 Total # of Soaps distributed 15,669  12.1 through Local philanthropist 150  13 Sanitizers Distribution 1566  14.1 through Community saving 50  15.2 through Local philanthropist 150  15.4 through Community saving 50  16.2 through Local philanthropist 150  17.5 through Local philanthropist 150  18.2 through Local philanthropist 150  18.3 through Local philanthropist 150  18.4 through Local philanthropist 150  18.4 through Local philanthropist 150  18.5 through Local philanthropist 150  18.5 through Local philan	_		
6.2 through Local philanthropist - 6.3 # of Poor Households provided Ration Bags 16,079 7.1 # of Poor Households provided Ration Bags 16,079 7.1 through Community saving 16,079 7.1 through Local philanthropist 1,538 7.2 through Local philanthropist 1,538 7.3 through Government 9,823 8 Total # of Community awareness campaigns on COVID -19 8.1 Number of Community awareness campaigns on COVID -19 8.2 Number of Community Institutions (LSOs, VOs, COs) engaged on public awareness campaigns 1,820 8.2 Number of Community Institutions (LSOs, VOs, COs) engaged to undertake COVID-19 awareness campaigns 13,009 8.3 Number of IEC material distributed/displayed in communities for community awareness raising 7,213 8.5 Number of announcements made using mobile speakers 1,733 8.5 Number of announcements made using local mosques/ churches/ mandirs/ others 386 8.6 Number of sessions undertaken with communities 8.6 Number of Social Distancing sessions aiming at behavioral changes conducted No of Sessions 660 9.1 Total # of Social Distancing sessions aiming at behavioral changes conducted No of Sessions 660 9.2 Number of face masks Distribution 10 Total # of face masks distributed 15,669 10.1 Number of face masks provided by SRSO to communities 9,668  Soaps Distribution 11 Number of face masked distributed through under BDGs the VOs 6,001 10.2 Number of face masks provided by SRSO to communities 9,668  Soaps Distribution 11 Number of face masked distributed through Local philanthropist 150 11.1 Total # of Soaps distributed 1566 12.1 through Local philanthropist 150 12.2 through Local philanthropist 150 13.3 Sanitizers Distribution 1566 1454.24 through Local philanthropist 196 15.4 Total # of Sanitizers distributed 150 through Local philanthropist 196 15.4 Total # of Sanitizers Distribution 150 through Local philanthropist 150 15.6 Total # of Sanitizers Distribution 150 through Local philanthropist 150 15.6 Total # of Sanitizers Distribution 150 through Local philanthropist 150 15.6 Total # of Sanitizers Distribution 150 through Loca		·	
6.3 through Government 77 7 # of Poor Households provided Ration Bags 16,079 7.1 through Community saving 4,718 7.2 through Local philanthropist 1,538 7.3 through Government 9,823 Public Awareness 8 Total # of Community awareness campaigns on COVID -19 8.1 Number of community olunteers (community leaders, CRPs, etc.) engaged on public awareness campaigns 1,820 8.2 Number of Community Institutions (LSOs, VOs, COs) engaged to undertake COVID-19 awareness campaigns 13,009 8.3 Number of ElC material distributed/displayed in communities for community awareness raising 7,213 8.4 Number of Section 17,233 8.5 Number of announcements made using mobile speakers 1,733 8.5 Number of announcements made using local mosquesy churches/ mandirs/ others 386 8.6 Number of announcements made using local mosquesy churches/ mandirs/ others 3,567 8.6 Number of Sections undertaken with communities 3,567 8.6 Number of sections undertaken with community sections undertaken with community sections undertaken with community sections undertaken with community sections undertaken with commu			995
7. # of Poor Households provided Ration Bags			-
7.1 through community saving 4,718 7.2 through Local philanthropist 1,538 7.3 through Government 9,823  Public Awareness  8 Total # of Community awareness campaigns on COVID-19 8.1 Number of community volunteers (community leaders, CRPs, etc.) engaged on public awareness campaigns 1,820 8.2 Number of Community Institutions (LSOs, VOs, COs) engaged to undertake COVID-19 awareness campaigns 13,009 8.3 Number of IEC material distributed/displayed in communities for community awareness raising 7,213 8.4 Number of announcements made using mobile speakers 1,733 8.5 Number of announcements made using local mosques/ churches/ mandirs/ others 366 8.6 Number of sessions undertaken with communities 3,567  Social Distancing 70 Total # of Social Distancing sessions aiming at behavioral changes conducted 8,690 9.1 No of Sessions 660 9.2 No of Participants 8,030  Face Masks Distribution 10 Total # of face masks distributed Mumber of face masks distributed through under BDGs the VOs 6,001 10.2 Number of face masks provided by SRSO to communities 9,668  Soaps Distribution 11,1 Number of face masks provided by SRSO to communities 9,668 11.1 Total # of Soaps distributed 150 11.2 through Local philanthropist 150 11.3 Sanitizers Distribution 150 12.1 through Government 3373  Sanitizers Distribution 150 12.2 through Local philanthropist 196 12.1 through Government 1320  EHSAAS Cash Registration Programme 150 150 150 150 150 150 150 150 150 150		-	
7.2 through Local philanthropist 1,538 7.3 through Government 9,823  Public Awareness  8 Total # of Community awareness campaigns on COVID -19 8.1 Number of Community Institutions (LSOs, VOs, COs) engaged to undertake COVID-19 awareness campaigns 1,820 8.2 Number of ICm atterial distributed/displayed in community awareness raising 7,213 8.4 Number of announcements made using mobile speakers 1,733 8.5 Number of announcements made using local mosques/ churches/ mandirs/ others 386 8.6 Number of sessions undertaken with communities 3,567  Social Distancing 7  9 Total # of Social Distancing sessions aiming at behavioral changes conducted 8,690  9.1 No of Sessions 8,690  9.1 No of Participants 8,030  Face Masks Distribution 10.1 Number of face masked distributed through under BDGs the VOs 6,001  10.2 Number of face masks distributed 15,669  10.1 Number of face masks provided by SRSO to communities 9,668  Soaps Distribution 11.1 through community saving 235  11.1 Total # of Soaps distributed 150  11.2 through Local philanthropist 150  12.1 Total # of Sanitizers distributed 1566  12.2 through Local philanthropist 150  12.3 through Local philanthropist 196  13 Total Registration Programme 1320  EHSAAS Cash Registration Programme 1320		· ·	
Public Awareness  Total # of Community awareness campaigns on COVID -19  8.1 Number of community volunteers (community leaders, CRPs, etc.) engaged on public awareness campaigns  8.2 Number of Community Institutions (LSOs, VOs, COs) engaged to undertake COVID-19 awareness campaigns  8.3 Number of IEC material distributed/displayed in communities for community awareness raising  8.4 Number of announcements made using mobile speakers  8.5 Number of announcements made using local mosques/ churches/ mandirs/ others  8.6 Number of sessions undertaken with communities  9 Total # of Social Distancing  9 Total # of Social Distancing sessions aiming at behavioral changes conducted  9.1 No of Sessions  Face Masks Distribution  10 Total # of face masks distributed  10.1 Number of face masked distributed through under BDGs the VOs  10.2 Number of face masks provided by SRSO to communities  Soaps Distribution  11 Total # of Soaps distributed  11. Total # of Soaps distributed  12. through Local philanthropist  13. Sanitizers Distribution  14 Total # of Sanitizers distributed  1566  16. through Local philanthropist  1766  181. through Local philanthropist  180. through Local philanthropist  190. through Government  190. Total # of Sanitizers distributed  11. Total # of Sanitizers distributed  12. through Local philanthropist  13. Total # of Sanitizers distributed  14. Total # of Sanitizers distributed  1566  177. Total # of Sanitizers distributed  180. Total # of Sanitizers distributed  190. Total # of Sanitizers di		·	·
8 Total # of Community awareness campaigns on COVID-19 8.1 Number of community volunteers (community leaders, CRPs, etc.) engaged on public awareness campaigns 1,820 8.2 Number of Community Institutions (LSOs, VOs, COs) engaged to undertake COVID-19 awareness campaigns 13,009 8.3 Number of EC material distributed/displayed in communities for community awareness raising 7,213 8.4 Number of announcements made using mobile speakers 1,733 8.5 Number of announcements made using local mosques/ churches/ mandirs/ others 8.6 Number of sessions undertaken with communities 8.6 Number of sessions undertaken with communities 9 Total # of Social Distancing sessions aiming at behavioral changes conducted 9.1 No of Sessions 9.2 No of Participants 10 Total # of face masks distributed 10 Total # of face masks distributed 11 Number of face masked distributed through under BDGs the VOs 10.2 Number of face masks provided by SRSO to communities 9,668  Soaps Distribution 11 Total # of Soaps distributed 12 through community saving 13 Sanitizers Distribution 12 Total # of Sanitizers distributed 15 through Government 15 Total # of Sanitizers distributed 15 through Local philanthropist 150 11.2 through Local philanthropist 150 151 150 150 150 150 150 150 150 150			·
8 Total # of Community awareness campaigns on COVID -19 8.1 Number of community volunteers (community leaders, CRPs, etc.) engaged on public awareness campaigns 1,820 8.2 Number of Community Institutions (LSOs, VOs, COs) engaged to undertake COVID-19 awareness campaigns 13,009 8.3 Number of IEC material distributed/displayed in communities for community awareness raising 7,213 8.4 Number of announcements made using mobile speakers 1,733 8.5 Number of announcements made using mobile speakers 8.6 Number of sessions undertaken with communities 3,567  Social Distancing 9 Total # of Social Distancing sessions aiming at behavioral changes conducted 9,2	7.5		3,623
8.1 Number of community volunteers (community leaders, CRPs, etc.) engaged on public awareness campaigns  8.2 Number of Community Institutions (LSOs, VOs, COs) engaged to undertake COVID-19 awareness campaigns  8.3 Number of IEC material distributed/displayed in communities for community awareness raising  7,213  8.4 Number of announcements made using mobile speakers  8.5 Number of announcements made using local mosques/ churches/ mandirs/ others  8.6 Number of sessions undertaken with communities  8.6 Number of sessions undertaken with communities  8.60 Social Distancing  9 Total # of Social Distancing sessions aiming at behavioral changes conducted  9.1 No of Sessions  660  9.2 No of Participants  8.030  Face Masks Distribution  10 Total # of face masks distributed  10.1 Number of face masked distributed through under BDGs the VOs  6,001  10.2 Number of face masks provided by SRSO to communities  8,668  Soaps Distribution  11 Total # of Soaps distributed  12 through Local philanthropist  13 Total # of Sanitizers distributed  1566  12.1 through Local philanthropist  150  150  150  150  150  150  150  15	8		28,043
8.2 Number of Community Institutions (LSOs, VOs, COs) engaged to undertake COVID-19 awareness campaigns  8.3 Number of IEC material distributed/displayed in communities for community awareness raising  8.4 Number of announcements made using mobile speakers  8.5 Number of announcements made using local mosques/ churches/ mandirs/ others  8.6 Number of sessions undertaken with communities  8.7 Social Distancing  9 Total # of Social Distancing sessions aiming at behavioral changes conducted  9.1 No of Sessions  8.090  9.1 No of Participants  8.030  Face Masks Distribution  10 Total # of face masks distributed  10.1 Number of face masked distributed through under BDGs the VOs  8.001  10.2 Number of face masks provided by SRSO to communities  9.668  11.1 Total # of Soaps distributed  12.1 Total # of Soaps distributed  13.758  11.2 through community saving  14.2 through Government  15.666  12.1 through Government  15.666  12.1 through Government  15.666  16.2 through Local philanthropist  16.66  17.2 Total # of Sanitizers distributed  18.00  19.4,824	8.1		
8.4 Number of announcements made using mobile speakers  8.5 Number of announcements made using local mosques/ churches/ mandirs/ others  8.6 Number of sessions undertaken with communities  8.6 Number of sessions undertaken with communities  9 Total # of Social Distancing  9 Total # of Social Distancing sessions aiming at behavioral changes conducted  9.1 No of Sessions  660  9.2 No of Participants  8.030  Face Masks Distribution  10 Total # of face masks distributed  11 Number of face masked distributed through under BDGs the VOs  6,001  10.2 Number of face masks provided by SRSO to communities  Soaps Distribution  11 Total # of Soaps distributed  11 Total # of Soaps distributed  11.2 through community saving  11.2 through Local philanthropist  11.3 Sanitizers Distribution  12 Total # of Sanitizers distributed  13 Total # of Sanitizers distributed  1566  12.1 through community saving  150  151  152  1566  157  158  158  158  158  159  159  150  150  150  150  150  150	8.2		·
8.5 Number of announcements made using local mosques/ churches/ mandirs/ others  8.6 Number of sessions undertaken with communities  3,567  Social Distancing  9 Total # of Social Distancing sessions aiming at behavioral changes conducted  9.1 No of Sessions  660  9.2 No of Participants  Face Masks Distribution  10 Total # of face masks distributed  10.1 Number of face masked distributed through under BDGs the VOs  Number of face masks provided by SRSO to communities  Soaps Distribution  11 Total # of Soaps distributed  12 Total # of Soaps distributed  13 Total # of Sanitizers Distribution  15 Total # of Sanitizers distributed  16 Total # of Sanitizers distributed  17 Total # of Sanitizers distributed  18 Total # of Sanitizers distributed  19 Total # of Sanitizers distributed  10 Total # of Sanitizers distributed  11 Total # of Sanitizers distributed  12 Total # of Sanitizers distributed  13 Total Registration Programme  14 Total Registration 194,824	8.3	Number of IEC material distributed/displayed in communities for community awareness raising	7,213
8.6 Number of sessions undertaken with communities  9 Total # of Social Distancing  9 Total # of Social Distancing sessions aiming at behavioral changes conducted  9.1 No of Sessions 660 9.2 No of Participants 8.030  Face Masks Distribution  10 Total # of face masks distributed 10.1 Number of face masked distributed through under BDGs the VOs 6,001 10.2 Number of face masks provided by SRSO to communities  Soaps Distribution  11 Total # of Soaps distributed 11.1 through Community saving 11.2 through Local philanthropist 11.3 through Government 11 Total # of Sanitizers Distribution 12 Total # of Sanitizers distributed 13 Total # of Sanitizers distributed 1566 12.1 through Community saving 12.2 through Local philanthropist 150 151 152 153 154 155 155 155 156 157 158 158 158 159 159 150 150 150 150 150 150 150 150 150 150	8.4		1,733
Social Distancing 9 Total # of Social Distancing sessions aiming at behavioral changes conducted 8,690 9.1 No of Sessions 660 9.2 No of Participants 8.030  Face Masks Distribution 10 Total # of face masks distributed 10.1 Number of face masked distributed through under BDGs the VOs 6,001 10.2 Number of face masks provided by SRSO to communities 9,668  Soaps Distribution 11 Total # of Soaps distributed 11.3 through community saving 235 11.1 through Local philanthropist 150 11.3 Sanitizers Distribution 12 Total # of Sanitizers distributed 12.1 through community saving 50 12.2 through Local philanthropist 156 12.1 through community saving 50 12.2 through Local philanthropist 196 12.3 through Government 1320  EHSAAS Cash Registration Programme 13 Total Registration	8.5		386
9 Total # of Social Distancing sessions aiming at behavioral changes conducted  9.1 No of Sessions 660  9.2 No of Participants 8.030  Face Masks Distribution  10 Total # of face masks distributed 10.1 Number of face masked distributed through under BDGs the VOs 10.2 Number of face masks provided by SRSO to communities Soaps Distribution  11 Total # of Soaps distributed 11.1 through community saving 11.2 through Local philanthropist 11.3 through Government 11.3 Sanitizers Distribution  12 Total # of Sanitizers distributed 12.1 through community saving 13 through Local philanthropist 150 1566 11.1 through community saving 150 1566 17.1 through Local philanthropist 180 180 180 180 180 180 180 180 180 180	8.6		3,567
9.1 No of Sessions Registration Programme  No of Sessions Residue Rose Registration Programme  No of Participants 8.030  No of Participants 8.030  No of Participants 8.030  No of Participants 8.030  15,669  10.1 Total # of face masks distributed 15,669  Number of face masks provided by SRSO to communities 9,668  Soaps Distribution 3758  11.1 Total # of Soaps distributed 150  11.2 through community saving 235  11.3 through Local philanthropist 150  11.3 through Government 3373  Sanitizers Distribution 1566  12.1 through community saving 50  12.2 through Local philanthropist 196  12.3 through Government 1320  EHSAAS Cash Registration Programme 194,824	_		
9.2 No of Participants 8.030  Face Masks Distribution  10 Total # of face masks distributed 15,669  10.1 Number of face masked distributed through under BDGs the VOs 6,001  10.2 Number of face masks provided by SRSO to communities 9,668  Soaps Distribution  11 Total # of Soaps distributed 3758  11.1 through community saving 235  11.2 through Local philanthropist 150  11.3 through Government 3373  Sanitizers Distribution  12 Total # of Sanitizers distributed 1566  12.1 through Local philanthropist 150  12.2 through Local philanthropist 156  12.3 through Community saving 50  12.4 through Local philanthropist 196  12.5 through Government 1320  EHSAAS Cash Registration Programme  13 Total Registration 194,824			
Face Masks Distribution  10 Total # of face masks distributed  10.1 Number of face masked distributed through under BDGs the VOs 6,001  10.2 Number of face masks provided by SRSO to communities 9,668  Soaps Distribution  11 Total # of Soaps distributed  13 Total # of Soaps distributed  11.2 through community saving 235  11.2 through Local philanthropist 150  11.3 through Government 3373  Sanitizers Distribution  12 Total # of Sanitizers distributed  1566  12.1 through community saving 50  12.2 through Local philanthropist 196  12.3 through Government 1320  EHSAAS Cash Registration Programme  13 Total Registration			
10 Total # of face masks distributed  10.1 Number of face masked distributed through under BDGs the VOs 6,001 10.2 Number of face masks provided by SRSO to communities 9,668  Soaps Distribution  11 Total # of Soaps distributed 3758 11.1 through community saving 11.2 through Local philanthropist 15.0 11.3 through Government 3373  Sanitizers Distribution 12 Total # of Sanitizers distributed 12.1 through community saving 12.2 through Local philanthropist 15.66 12.1 through Local philanthropist 15.66 12.2 through Local philanthropist 19.6 through Government 12.3 through Government 1320  EHSAAS Cash Registration Programme 13 Total Registration	9.2	· ·	8.030
Number of face masked distributed through under BDGs the VOs  Number of face masks provided by SRSO to communities  Soaps Distribution  11 Total # of Soaps distributed  11.1 through community saving 11.2 through Local philanthropist 11.3 through Government 11.4 Total # of Sanitizers Distribution 12 Total # of Sanitizers distributed 12.1 through community saving 12.2 through Local philanthropist 13.4 through community saving 14.5 through Community saving 15.6 through Local philanthropist 15.6 through Local philanthropist 15.7 through Government 15.8 through Government 15.9 through Government 15.0 through Government 15.1 Total Registration Programme 17 Total Registration Programme 18 Total Registration	10		15 669
Number of face masks provided by SRSO to communities  Soaps Distribution  11 Total # of Soaps distributed 3758 11.1 through community saving 235 11.2 through Local philanthropist 150 11.3 through Government 3373  Sanitizers Distribution 12 Total # of Sanitizers distributed 12.1 through community saving 50 12.2 through Local philanthropist 196 12.3 through Local philanthropist 196 12.3 through Government 1320  EHSAAS Cash Registration Programme 13 Total Registration			
Soaps Distribution11Total # of Soaps distributed375811.1through community saving23511.2through Local philanthropist15011.3through Government3373Sanitizers Distribution12Total # of Sanitizers distributed156612.1through community saving5012.2through Local philanthropist19612.3through Government1320EHSAAS Cash Registration Programme13Total Registration194,824		· ·	· · · · · · · · · · · · · · · · · · ·
11Total # of Soaps distributed375811.1through community saving through Local philanthropist through Government23511.2through Local philanthropist through Government3373Sanitizers Distribution12Total # of Sanitizers distributed156612.1through community saving 			
11.2through Local philanthropist15011.3through Government3373Sanitizers Distribution12Total # of Sanitizers distributed156612.1through community saving5012.2through Local philanthropist19612.3through Government1320EHSAAS Cash Registration Programme13Total Registration194,824	11		3758
11.3 through Government 3373  Sanitizers Distribution  12 Total # of Sanitizers distributed 1566  12.1 through community saving 50  12.2 through Local philanthropist 196  12.3 through Government 1320  EHSAAS Cash Registration Programme  13 Total Registration 194,824	11.1	through community saving	235
Sanitizers Distribution  12 Total # of Sanitizers distributed  13 Total # of Sanitizers distributed  1566  12.1 through community saving 50  12.2 through Local philanthropist 196  12.3 through Government 1320  EHSAAS Cash Registration Programme  13 Total Registration 194,824			
12Total # of Sanitizers distributed156612.1through community saving5012.2through Local philanthropist19612.3through Government1320EHSAAS Cash Registration Programme13Total Registration194,824	11.3	· ·	3373
12.1through community saving5012.2through Local philanthropist19612.3through Government1320EHSAAS Cash Registration Programme13Total Registration194,824			
12.2through Local philanthropist19612.3through Government1320EHSAAS Cash Registration Programme13Total Registration194,824			
12.3 through Government 1320  EHSAAS Cash Registration Programme  13 Total Registration 194,824		g , e	
EHSAAS Cash Registration Programme  13 Total Registration 194,824			
13 Total Registration 194,824	12.3		1320
· ·	12		104 934
1 13.1 NO OF VOS INVOIVED 1 4.132	-		
13.2 No of LSOs involved 485			
13.3 No of UCs involved 495	-		

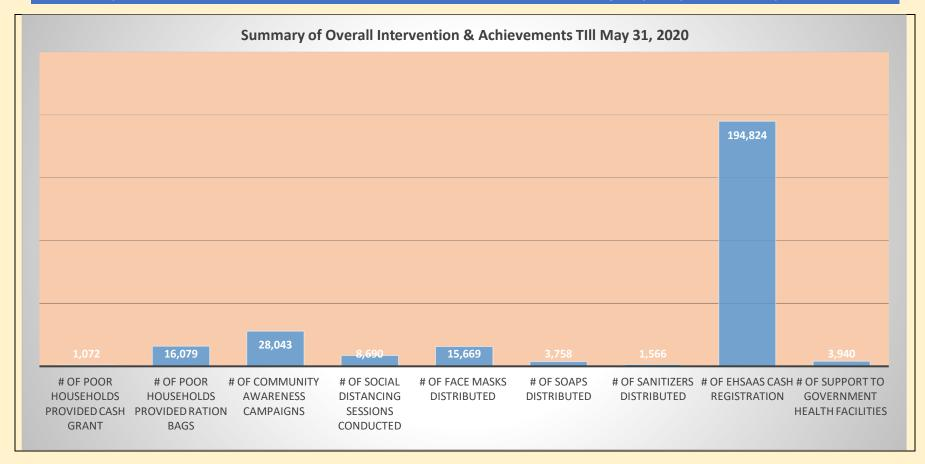


C. Community engagement and capacity building							
5	Number of community volunteers (community leaders, CRPs, etc.) trained on public awareness campaigns and preventive measures from COVID-19 pandemic;	18,20					
5.1	Male	450					
5.2	Female	1,370					
6	Number of Community Institutions (LSOs, VOs, COs) engaged to undertake COVID-19 awareness campaigns and response activities (please also attach the list of COs/ VOs/ LSOs);	13.009					
6.1	Local Support Organisations (LSOs)	374					
6.2	Village Organisations (VOs)	2.538					
6.3	Comminute Organisations (COs)	10,102					
E. Cash transfer and in-kind support to poor and poorest households							
11	Number of poor and poorest households provided cash-grants for emergency use, consumptions and purchase of essential food and non-food items;	1,072					
12	Total amount (PKR in million) of cash-grants provided to poor and poorest households;	1,111					
13	Number of poor and poorest households provided in-kind support ie essential food items, soaps, sanitizers, etc.	16,079					
14	Total <b>amount (PKR in million) of in-kind support</b> provided to poor and poorest households;	5,845					

F. RSPs support to government health facilities							
15	Number of quarantine centers set-up by local authorities and private entities						
	supported by provision of cooked food, surgical-masks, sanitisers and soap;						
16	Number of public and private medical health facilities supported by provision of						
	medicines, surgical-masks, sanitisers and soap;						
17	Number of <u>surgical-masks provided</u> to these public and private centers	25					
18	Number of <u>hand-sanitizers provided</u> to these public and private centers	100					
19	Number of soaps provided to these public and private centers	3,810					



5. Summary of Overall Interventions and Achievements of SRSO-COVID-19 Emergency Response till May 31, 2020





### 6. Day-Wise Summary of COVID-19 Emergency Response From May 16 to 31, 2020

	Ration Distribution		Community	munity Awareness Community Institutions		Institutions	IEC material /items		Public Awareness		Sessions on Social	
	among Poor HHs		Campaigns		Engaged in CACs		Distribution		Sessions		Distancing	
Date	# of	# of	# of	# of	# of	# of	# of	# of	# of	# of	# of	# of
	Intervent	Covered	Interventi	Covered	Interventio	Covered	Interventio	Covered	Intervent	Covered	Interve	Covered
	ions	Districts	ons	Districts	ns	Districts	ns	Districts	ions	Districts	ntions	Districts
18/5/2020	4	1	128	13	51	4	28	3	49	13	6	2
19/5/2020	0	0	126	11	51	4	22	4	53	13	8	2
20/5/2020	0	0	120	12	54	4	21	4	45	11	10	4
21/5/2020	0	0	31	8	5	1	2	1	24	8	7	3
28/5/2020	0	0	63	6	37	4	4	2	22	6	3	1
29/5/2020	0	0	77	8	48	4	4	2	25	8	9	4
30/5/2020	0	0	94	9	47	4	5	2	42	8	8	3
Total	4	NA	639	NA	293	NA	86	NA	260	ВА	51	NA



7. COVID-19 Emergency Response 2020. Community Awareness Campaigns-A Pictorial Story





8. SRSO-COVID-19 Emergency Response 2020 – Kitchen Gardening (KG) For COVID-19 Emergency - A Pictorial Story

